






Heavy-duty mobile food distribution cart designed to meet the demands of school nutrition programs and commercial food service operations.

**MODEL** 





# **FOOD DISTRIBUTION CART**



Designed specifically for **School Nutrition Programs**.



Two 12" X 20" Removable Pans for cool or ambient service and display.



Stainless Steel Interior and Exterior



Single Fixed Under-Counter Shelf for easy storage and multiple items.



**Heavy-Duty Push Handle** for easy transport control.





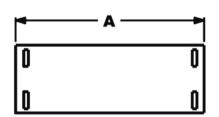
**Heavy-Duty 5" Locking Casters** for superior mobility.


# MODEL SPECIFICATIONS
















MODEL#	WIDTH	DEPTH	HEIGHT	SHIP WEIGHT
	DIM A	DIM B	DIM C	
ES-46 EBC	39"	24"	37 1/2"	100 Lbs.











#### **GENERAL**

Stainless steel share cart shall be constructed with 16 gauge stainless steel base, side walls, and front; 16 gauge Galvanized steel caster channels; 18 gauge stainless under-counter shelf. All exterior surfaces shall be ground and polished to a #4 finish.

#### **PUSH HANDLE**

Top and body shall be all 20 gauge stainless steel ground and polished to a #4 finish. The base is 16 gauge Galvanized steel.

#### **TOP**

Top shall be one piece, 16 gauge stainless steel. Top shall have two cutouts for 12" X 20" full-sized steam pans. Includes two full-sized 6" deep steam pans (removable).

#### **CASTERS**

Unit shall have 4 heavy-duty 5" casters, two locking, throughbolted to the 16 gauge hat-channels.

### **OPTIONAL**MAGNETIC GRAPHICS

Multiple merchandising graphics available as an additional option. Ships separate from unit.

### **OPERATOR VIEW**



**Optional Blue Powder-Coat** 



Compartment Trays (not included)

