



# INSULATED MOBILE HEATER/PROOFER CABINET

For 18" X 26", 14" X 18" Trays and 12" X 20" Hotel Pans

**MODELS** 

VCHI-35 **RFM** 

VCHI-35 **RFMG** 



# MOBILE HEATER/PROOFER CABINET



Separate Heater and Proofer Controls.



**Heating Unit** is removable from the front.



Heavy-Duty Frame and Interlocking Side Panels of 6063-T5 architectural aluminum for air-tight seal and structural rigidity.



**Doors** open 270 degrees and are equipped with center-reinforcement and heavy-duty flag hinges. Comes standard with built-in flush mounted door handle and thermometer.



**20 Gauge Aluminum Exterior** for durability and cleanability.



**Rear-Mounted Louvered Flue** to distribute heat evenly throughout cabinet.



**Aluminum Interior** for even heat retention and energy efficiency.



Designed to hold 18" X 26", 14" X 18" Trays and 12" X 20" Hotel Pans with variable spacing on 3 1/8" centers. The tray slides are easily removable for cleaning.



**2250 Watts Heating Elements** not exposed to water.



Fully Insulated Top, Sides, Back, and Door for energy efficiency and heat retention.



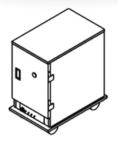
**Double-Wall Construction** with reinforcement channels welded between corner posts for added support and rigidity.

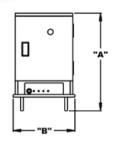
## MODEL SPECIFICATIONS

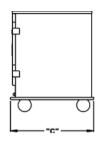












MODEL#	TRAY CAPACITY		PAN CAPACITY	HEIGHT	WIDTH	DEPTH	VOLTAGE	SHIPPING	SHIP
	18" X 26"	14" X 18"	12" X 20"	DIM A	DIM B	DIM C		CUBE FEET	WEIGHT
VCHI-35-RFM	7	14	14	35 1/8"	26 1/2"	35 1/8"	120	25	150 Lbs.
VCHI-35-RFMG	7	14	14	35 1/8"	26 1/2"	35 1/8"	120	25	150 Lbs.



## **GENERAL**

Cabinet shall be constructed with an aluminum exterior and interior. All double-wall construction insulated with high-density fiberglass insulation. All exterior surfaces shall be ground and polished to a #3 finish.



### **INNER CABINET**

Inner cabinet shall be all aluminum construction Cabinet shall be insulated with high-density fiberglass. 1" on sides and top, and 1/4" on the back. Cabinet sides shall be constructed using 1/8" thick aluminum extrusion. Cabinet shall come standard with 7 sets of slides which shall be adjustable and removable. Cabinet shall accommodate 18" X 26", 14" X 18" trays and 12" X 20" hotel pans. Cabinet shall be heated by the EvenHeat system. Cabinet shall come standard with a drip tray.



### **DOOR**

Door exterior and interior will be 20 gauge aluminum and shall be insulated. Door shall have 2 heavy-duty, 5/8" thick, extruded flag-type hinges. Door shall be removable without tools and shall have recessed handles. Door shall have a heavy-duty, positive action magnetic latch.



## **ELECTRICAL CHARACTERISTICS**

Cabinet shall have a bottom mounted, proofing/heating control panel consisting of: on/off switch, power indicator lights, and thermostat control. The 2250 watt EvenHeat system shall be removable from the front. Cabinet shall be 120 volt, 60 cycles, and 1 phase. Cabinet shall have a cord with a Nema #5-15 plug.



## **CASTERS**

Cabinet shall come complete with 4–6" non-marking plate casters, 2 rigid and 2 swivel. Casters shall have a weight capacity of 250 lbs each.



## **BASE**

Base shall be .100 aluminum and shall be reinforced with 1/8" thick aluminum cross braces.



## **INTERNAL FRAME**

Cabinet shall be framed with 1 1/2" X 1 1/2" X 1/8" thick 6063-T5 aluminum tubing in the front and back. Frame shall be fully welded.



# ACCESSORIES, OPTIONS, VARIATIONS



**Top Perimeter Bumper** 



**Transport Locks** 



**Door Gaskets** 



**Lexan Door** 



**Left-Hand Door** (no additional charge)



PTS - Pass Through



Perimeter Bumper Guard